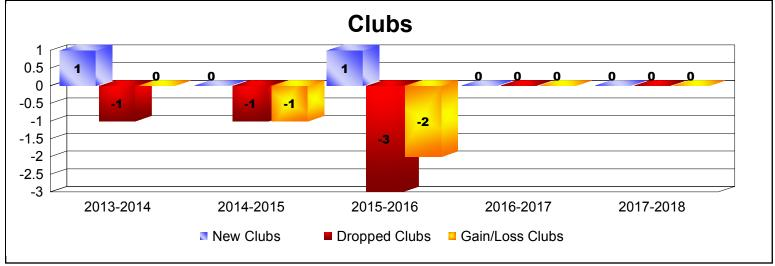
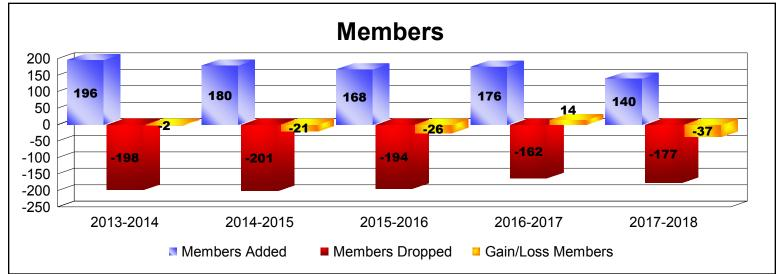
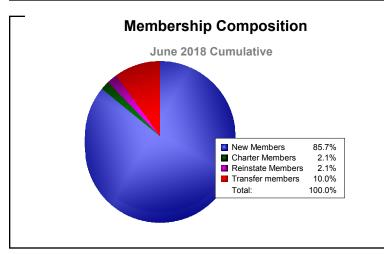
District 201V5

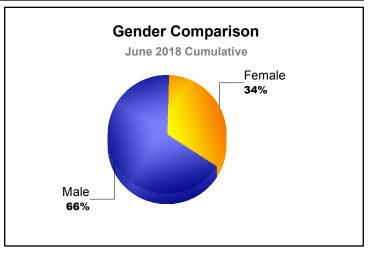
As of June 2018 Cumulative

Year	New Clubs	Dropped Clubs	Gain/ Loss Clubs	New Members	Charter Members	Reinstate Members	Transfer Members	Total Member Added	Total Members Dropped	Gain/ Loss Members
2013-2014	1	-1	0	125	40	10	21	196	-198	-2
2014-2015	0	-1	-1	141	4	1	34	180	-201	-21
2015-2016	1	-3	-2	131	22	3	12	168	-194	-26
2016-2017	0	0	0	168	0	1	7	176	-162	14
2017-2018	0	0	0	120	3	3	14	140	-177	-37
Average	0	-1	-1	137	14	4	18	172	-186	-14









MBR0065 Page 1 of 1 8/27/2018 9:22:58AM